# **GE LM2500 PE SAC Gas Turbine Borescope Inspection Report**



Engine Serial Number: 481-724

Model: GE LM2500 PE SAC Power turbine: LM2500 six stage

Time since last overhaul: 2.320 h
Total hours since new: Unknown
Rated power: 22.5 MW
Operating mode: Partial load
Project: 4817243220
Performed by: P. Blass
Inspection date: 14.12.2020

#### Workscope:

Borescope inspection of engine pre-removal from package.

Inspection performed using a Iris7Pro flex scope and a turning tool.

The engine was not water washed before the borescope inspection.

External engine inspection carried out.

Engine inlet has been inspected.

L&S pump screens and chip detectors Sump TBG/A, B, C, D, AGB checked.

### **Observation and recommendations:**

Compressor dirty, water wash recommended. L&S pump screens and chip detectors, clean, no findings. Continue preventive preservation GEK WP50100 until startup.

#### **Conclusion:**

Engine is serviceable for continued operation.

#### **Results of Compressor Section:**

	Inspection Area	Comments
$\boxtimes$	Inspect stages 1 through 16 blades for cracks, nicks, tears, burrs, dents, missing material, evidence of tip clang, curl or deformation.	
$\boxtimes$	IGV	
$\boxtimes$	Stage 1 Blades (Qty 26) & Vanes	Serviceable, salt and deposits
$\boxtimes$	Stage 2 Blades (Qty 26) & Vanes	Serviceable, salt and deposits
$\boxtimes$	Stage 3 Blades (Qty 42) & Vanes	Serviceable, salt and deposits
$\boxtimes$	Stage 4 Blades (Qty 45) & Vanes	Serviceable
$\boxtimes$	Stage 5 Blades (Qty 48) & Vanes	Serviceable
$\boxtimes$	Stage 6 Blades (Qty 54) & Vanes	Serviceable
$\boxtimes$	Stage 7 Blades (Qty 56) & Vanes	Serviceable
	Stage 8 Blades (Qty 64) & Vanes	Not inspected
	Stage 9 Blades (Qty 66) & Vanes	Not inspected
	Stage 10 Blades (Qty 66) & Vanes	Not inspected
	Stage 11 Blades (Qty 76) & Vanes	Not inspected
$\boxtimes$	Stage 12 Blades (Qty 76) & Vanes	Serviceable
$\boxtimes$	Stage 13 Blades (Qty 76) & Vanes	Serviceable
$\boxtimes$	Stage 14 Blades (Qty 76) & Vanes	Serviceable
$\boxtimes$	Stage 15 Blades (Qty 76) & Vanes	Serviceable
$\boxtimes$	Inspect for erosion, corrosion or deposits.	Serviceable
$\boxtimes$	Inspect for platform shingling, bowing, distortion or cracks	Serviceable

### **Pictures:**



Picture 1: mid span damper



Picture 2: mid span damper



Picture 3: mid span damper



Picture 4: stage 1 shrouds, deposits



Picture 5: stage 1 shrouds, salt and deposits



Picture 6: stage 1 shrouds, salt and deposits



Picture 7: stage 1 blades





Picture 9: salt and deposits



Picture 10: salt and deposits



Picture 11: salt and deposits

# **Results of Combustor:**

	Inspection Area	Comments
	Inspect combustor and 1st stage HPTN Leading Edge with	
$\boxtimes$	flex scope for burning, cracks, erosion, discoloration, wear	Serviceable
	and missing metal.	
$\boxtimes$	Dome Plate	Serviceable
$\boxtimes$	Heat Shield Face and Wing areas	Serviceable
$\boxtimes$	Inner/Outer Liners	Serviceable
$\boxtimes$	Igniter Tube Area	Serviceable
$\boxtimes$	Fuel Nozzle Shrouds	Serviceable
$\boxtimes$	Fuel Nozzle Axial Swirler/Venturi	Serviceable
$\boxtimes$	1st Stage Nozzle	Serviceable
$\boxtimes$	Igniter Tube Area	Serviceable
$\boxtimes$	Inspect all visible fuel nozzle tips for contamination or	Serviceable
	damage.	Conviocable




Picture 12: trumpets / splash plates



Picture 13: trumpets / splash plates



Picture 14: trumpets / splash plates



Picture 15: trumpets / splash plates




Picture 16: trumpets / splash plates



Picture 17: fuel nozzle



Picture 18: dome plate



Picture 20: combustor overview



Picture 22: combustor liners, HPT stage 1 nozzle



Picture 19: combustor outer liner



Picture 21: combustor overview



Picture 23: combustor liners, HPT stage 1 nozzle

## **Results of HPT:**

	Inspection Area	Comments
	Inspect 1st stage HPTN Leading Edge through combustor	
$\boxtimes$	with flex scope for burning, cracks, erosion, discoloration,	Serviceable
	wear and missing metal.	
$\boxtimes$	HPT Stage 1 Rotor Blades (Qty 88)	Serviceable
$\boxtimes$	HPT Stage 2 Nozzle	Serviceable
$\boxtimes$	HPT Stage 2 Rotor Blades (Qty 90)	Serviceable



Picture 24: HPT stage 1 nozzles



Picture 25: HPT stage 1 nozzles



Picture 26: HPT stage 1 nozzles



Picture 27: HPT stage 1 nozzles



Picture 28: HPT stage 1 blades



Picture 29: HPT stage 1 blades



Picture 30: HPT stage 2 nozzles





Picture 32: HPT stage 2 blades



Picture 33: HPT stage 2 blades



Picture 34: HPT stage 2 blades




Picture 35: HPT stage 2 blades



Picture 36: HPT stage 2 blades



Picture 37: HPT stage 2 blades



Picture 38: HPT stage 2 blades



Picture 39: HPT stage 2 blades



Picture 40: HPT stage 2 blades



Picture 41: HPT stage 2 blades



Picture 42: LPT stage 1 blades



Picture 43: LPT stage 1 blades



Picture 44: LPT stage 1 blades



Picture 45: LPT stage 1 blades



Picture 51: chip detectors and screens clean. No remarks.



Picture 52: chip detector.